Respite

,10

Minterdeco

ShawContract[®]



COVER: **RESPITE (4090V)** IN LODGE (90720) | INSTALLED STAGGER LEFT: **RESPITE (4090V)** IN CABIN (90506) AND **TRANSFORM COLOR (5T311)** IN WILD FLORA (05411) | INSTALLED STAGGER

Take a quiet moment to recharge. Respite creates warmth and a calming space to unwind.

The innovative COREtec XRC technology delivers high performance and durability in heavy commercial environments. The patented construction is dimensionally stable, waterproof, and scratch resistant.

Respite's attached cork underlayment reduces sound transmission, delivering a human centered solution for public and private spaces. Designed with locking edges, installation is quick and easy, reducing time and labor cost.

Respite is designed with human impact in mind, free of ortho-phthalates and is FloorScore and Greenguard Gold certified, assuring healthy indoor air quality and low VOC emissions.




RESPITE (4090V) IN PATH (90250) + ALABASTER (90515) | INSTALLED CUSTOM STAGGER

Color and Visual Variation

Color and visual variation is inherent in all modular resilient products. It can vary slightly or significantly from piece to piece within a color. V1 has little or no variation from piece to piece. V4 will have a large variation in color and visual.



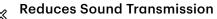
Respite



Waterproof

(6)

COREtec® XRC is 100% waterproof and can be installed in areas with topical moisture such as lobbies, reception areas, kitchens and bathrooms.



COREtec XRC features an attached cork underlayment that provides added sound dampening from floor-to-floor sound transfer.



Reduces Cost

Floating installation allows installation over existing hard surfaces with little or no floor prep. It will not telegraph and will hide many sub-floor imperfections.

Product Details

Pattern Repeat** **Repeat Width** 38.74 in | 98.40 cm **Installation Methods**

Ashlar, Brick and Stagger


Repeat Length 62.20 in | 158.00 cm

Recommended Applications

Ideal for Heavy Commercial Environments:

Education | Healthcare | Workplace | Retail Multi-family | Senior living | Hospitality

* An expansion joint is an intentionally plaed gap in a flooring installation covered by a t-mold transition strip that allows for the expansion and contraction of a product within a room to accommodate temperature fluctuations and movements within the building's structure. Expansion gaps at walls are still required. ** Tile size is not divisible into pattern repeat length resulting in a wide variety of unique tiles after the cutting process.




Provides superior durability against scratching and abrasion in demanding environments



3

4

5

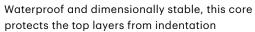


Protects against premature product aging



Creates a stunning visual with depth and detail, the film is laminated directly to the XRC core

Extruded Core



Attached Cork Underlayment Provides added sound dampening from floor-to-floor sound transfer



Integrated Locking Edge Eliminates the need for wet adhesive by limiting

floor prep and eliminating telegraphing



Scratch Resistant

ExoGuard[™] finish combined with low gloss and proper embossing provides excellent stain, scratching and abrasion resistance.





Faster Installation

Installs 12× faster than comparable products. Installs right out of the box with no product acclimation time with little or no floor prep required.



No Expansion Joints Required*

Superior dimensional stability with less expansion and contraction than standard LVT.


Recommended Adhesives

Shaw 4100, Shaw 200 or Shaw 4151

Coordinating Accessories

Quarter Round, T-mold, Baby Threshold, Reducer, Overlap Stair Nose and Flush Stair Nose





Respite

Specifications

Style Name Style Number Construction Attached Underlayment Finish Class / ASTM F3261 Installation Recommended Adhesive

Nominal Dimensions Wear Layer Thickness Overall Thickness Actual Width Actual Length

Residual Indentation Resistance to Heat Resistance to Light Resistance to Chemicals Radiant Panel NBS Smoke

Warranty*

ExoGuard™ Class III, Type B Floating, Direct Glue Shaw 4100 or 4151 US Units 7 in × 48 in 0.020 in

Multi-layer SPC

Respite

4090V

Cork

0.197 in 7.2 in 48.03 in (ASTM F1914) Passes (ASTM F1514) Passes (ASTM F1515) Passes

(ASTM F1515) Passes (ASTM F925) Passes (ASTM E662) < 450 (ASTM E662) < 450

Metric Units 18 cm × 122 cm 20 mil (0.5 mm) 5.0 mm 18.29 cm 121.9 cm

15 Year Commercial Limited

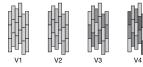
*For detailed warranty information visit shawcontract.com.

Recommended Installation Methods

Brick	Stagge
	Brick

Folder Re-order 4090V-V46

Color and Visual Variation Index



V2 Slight Variation
V3 Moderate Variation
V4 Substantial Variation

V1 Uniform Appearance

Color and visual variation is inherent in all modular products. Prior to installation, we recommend reviewing multiple tiles on V3 and V4 colors.

Corporate Headquarters +1 800 257 7429 | +1 706 532 7984 | Atlanta +1 404 853 7429 | Bengaluru +91 80 6773 0202 | Beijing +86 10 6568 588 | Chicago +1 312 467 1331 | Dubai +971 4 313 2496 | Hong Kong +852 2623 0371 | Latin America (Miami) +1 305 827 5912 | London +44 207 961 4120 | Los Angeles +1 800 233 1614 | Melbourne +61 3 9939 8543 | Mexico City +55 5010 7600 | Mumbai +91 22 6284 5050 | Nantong +86 400 800 7429 | New York +1 212 953 7429 | Paris +33 155 27 39 07 | San Francisco +1 415 955 1920 | Santiago +562 2431 5000 x 550 | São Paulo +55 11 3071 1702 | Shanghai +86 21 3338 4000 | Singapore +65 6733 1811 | Sydney +1 800 556 302

This product is manufactured and sold for floorcovering use only. To meet warranty requirements, approved adhesives must be used for glue-down application as outlined in the Shaw Contract installation instructions. Installation and maintenance instructions can be found on shawcontract.com. Specifications are subject to nominal manufacturing variances. Material supply and/or manufacturing processes may necessitate specification changes without notice. Not for use in commercial wet areas due to slip and fall concerns.

ShawContract[®]